



AR8600 RECEIVER - any time, any place

wide band all mode receiver 530 kHz - 2040 MHz with RS232 port

The AR8600 is an extremely versatile receiver which can be used virtually anywhere, mobile, base or trans-portable... powered from an external 12V d.c. power supply, optional d.c. lead from a 12V vehicle or from an optional internally fitted NiCad battery pack. A strong twin metal case with die cast front panel characterises the multi-purpose role. All mode receive capability is provided including Single Side Band with programmable tuning steps down to a resolution of 50Hz with the frequency established by a highly accurate Temperature Compensated Crystal Oscillator (TCXO). An RS232 port further extends the capabilities with free supporting control software available from the AOR web sites.



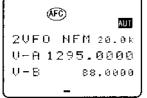
- Frequency coverage 530 kHz ~ 2040 MHz no gaps
- All mode reception with Super narrow FM plus Wide and Narrow AM in addition to the standard modes
- True carrier re-insertion in SSB modes
- New front end with RF preselection of mid VHF bands
- Detachable MW bar aerial
- Tuning steps programmable in multiples of 50 Hz in all modes, 8.33 kHz airband step correctly supported
- Step-adjust, frequency offset, AFC
- Noise limiter & attenuator
- Versatile band scope with save trace facility
- Twin frequency readout with bar signal meter
- Separate controls for volume & squelch
- Write protect & keypad lock
- Programmable scan & search including LINK, FREE, DELAY, AUDIO, LEVEL, MODE
- RS232 computer socket
- Flash-ROM memory (no battery required)
- Slot card sockets
- BNC socket for 10.7MHz i.f. output

It is challenging to characterise such a versatile receiver which offers compactness for mobile integration, the performance for base applications and trans-portability from the optional internal NiCad pack (BP8600).

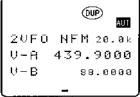
Although many microprocessor features have been adopted from the trendsetting AR8200 Series-2 hand portable receiver, the AR8600 RF front-end is an all new design with preselection around VHF to ensure the highest levels of adjacent channel rejection with software spurii cancellation. In addition to a hinged telescopic whip aerial, the AR8600 is supplied with a **detachable plug in medium wave bar aerial** which locates on the rear chassis of the receiver for localised medium wave monitoring. An additional BNC socket is mounted on the rear chassis so that **10.7MHz i.f. output** may be extracted for use with external spectrum display and vector analyser units such as the AOR SDU5500. The TCXO ensures **high stability** with **minimal internal spurii** and is usually only seen in top of the range (more expensive) table-top models such as the AR5000 and AR7030.

Centre stage is a custom multi-section back-lit LCD, numeric keypad, navigation keys, rotary tuning control and separate controls for volume and squelch control, the LCD can also display **alpha-numeric text comments**. The chassis is manufactured from two metal compartments, effectively a **metal chassis inside a metal cabinet**... this provides excellent screening characteristics and great robustness highlighting its multi application role. The **front panel** is also manufactured from **die-cast aluminium**.

The all important **8.33 kHz** airband channel step is *correctly implemented* (eight-and-one-third, 33, 66, 00). Channel steps are provided in a menu and may be programmed. Step may be programmed by the operator in any receive mode using multiples of 50 Hz in any mode (i.e. 5 kHz, 12.5 kHz or even 1.25 kHz). Extensive **step-adjust** and **frequency offset** facilities are also provided (as per AR5000) to ensure tracking of the most obscure band plans, **AFC** (Automatic Frequency Control) is included for spot on tuning ensuring that nothing is missed. A wide frequency coverage is available from 530 kHz to 2040 MHz (no gaps) with actual minimum acceptable frequency of 100 kHz.








2UFO NFM 14.0k $U = \Theta$ 145.2100 V = B76.1000 S.......

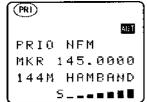
ADJ



20FO AM 25.0k 123.5000 U - AM-WRITE_{nz} E 25 PROTECT**M**: OFF



AUT EDIT MEM-CH MEM LSB 0.05k **B**29 14.200 **■**₿ANK∠CH SEL







Optional slot cards



Optional BP8600 battery

Optional accessories

Slot cards: VI8200

CT8200

Voice inverter (analogue), in 157 steps CTCSS squelch & search. Tone eliminator in 256 step Chip based recording and playback, 20 seconds approx

with continuous loop External extended memory EM8200 backup 4 000 memories 160

Miscellaneous:

CR5000

tape recording lead d.c. lead with cigar plug optional internal NiCad battery pack, provides about two hours of operation, requires workshop fittina

MM8600 MF2 5

wrap around mobile mount substitute Collins SSB mechanical filter, requires workshop fitting substitute Collins AM mechanical filter, requires workshop fitting

SA7000

Aerials: There are many suitable aerials available these include

MA500 VHF/UHF whip aerial on magnetic base with 4m of coaxial cable.
Base is 85mm in diameter, tota
height is 720mm. Coverage is
25 to 1300 MHz. DA3000

16 element discone aerial with 15m of coax. Coverage is 30 MHz to 2 GHz.

Passive twin element wide band aerial with 15m of coax.
Coverage is 30 kHz to 2 GHz.
Desktop loop aerial 1.6 MHz to LA320 15 MHz. Optional el availablefor LW & MW. Supplied vith BNC lead. VHF airband filter for increased ABF125

AOR Ltd

All mode receive: WFM, NFM, SFM (Super Narrow FM), WAM, AM, NAM (Wide, standard, Narrow AM), USB, LSB & CW. A 3.0 kHz SSB filter is employed with true carrier re-insertion resulting in

non-offset frequency readout for easy tuning of SSB transmissions. Optional substitute SSB and AM Collins mechanical filters are also available. An attenuator and noise limiter are also featured.

A meaningful band plan is factory programmed specific to market area, this ensures that the AR8600 automatically selects the correct receive mode and tuning step (although mode and tuning step may be manually selected at any time), the band plan may be edited via computer control.

A group of four front panel navigational keys provide a natural and intuitive path through the on-screen menus. Tuning is primarily accomplished via the main tuning dial, arrow keys and keypad. The back-lit LCD with contrast control provides operational data with the ability to add 12 character text comments to each memory channel, memory bank and search bank, a text search feature simplifies identification and recall of stored information.

Many text prompts aid operation making programming of search banks etc straight forward. Two frequencies may be displayed along with operating legends and high resolution signal meter and multi-function band scope. The band scope provides adjustable span width from 10 MHz to 100 kHz , you can move the marker, operate peak hold, transfer the marker frequency to VFO and save trace for later recall.

Flexible dynamic memory bank layout is provided (memory banks may be varied in size between 10 and 90 channels each i.e. bank 'A' 80 channels / bank 'a' 20 channels with bank 'B' 40 channels / bank 'b' 60 channels etc). A total of 1,000 memories are provided in 20 memory banks, lockout, select scan, priority and auto store are also provided. In addition 40 search banks are provided with 50 pass channels per search bank and a further 50 for VFO search lockout. Comprehensive edit, move, swap and delete facilities are provided, it is possible to move whole memory & search banks. In addition you may write PROTECT memories, banks and search banks to prevent accidental over-writing of stored data including protection of the entire receiver! Scan & search rates provide a maximum of approximately 37 increments per second. Flash-ROM memory storage ensures that data is automatically saved without the need for a backup battery or capacitor.

Computer control is available via a standard 9-pin RS232 D-type connector on the rear chassis, just a standard RS232 cable is required for connection to a PC, the extensive RS232 command list is printed in the operating manual. A FREE software package is available as a download from the AOR web sites, this provides frequency control & management, searching, scanning, logging with support for geographic data from a GPS and audio recording to disk.

In addition, 'optional internal SLOT CARDS' (which fit into the rear chassis of the AR8600) extend the capabilities even further, five cards may be fitted with two operational simultaneously • Memory slot card (increase storage to 4,000 memories, 160 search banks). • CTCSS slot card squelch & search.

● Record chip slot card (records up to 20 seconds of audio) with 'continuous loop' capability. • Tone eliminator slot card. Voice inverter card. The slot cards are common to the AR8600, AR8200 and AR8200 Series-2.

Supplied with: Swivel base telescopic whip aerial, MW bar, comprehensive illustrated operating manual with RS232 listing, a.c. power supply specific to the market area (free PC software is available from the AOR web sites). The availability of standard accessories and options may vary depending upon market area.

AR8600 specification

530 kHz to 2040 MHz Frequency Range

(Actual frequency input 100 kHz to 2040 MHz, performance between 100 kHz to 530 kHz is not guaranteed). * Cell blocked in the USA for FCC rules

WFM, NFM, SFM, WAM, AM, NAM, USB, LSB, CW Receive Modes

Sensitivity: AM: 3.5 μV (10dB S/N)

530 kHz ~ 1.9 MHz 1.9 MHz ~ 30 MHz 30 MHz ~ 470 MHz

AM: 2.0 µV (10dB S/N) AM: 1.0 µV (10dB S/N) NFM: 0.35 μV (12dB SINAD) WFM: 1.0 μV (12dB SINAD) NFM: 0.5 μV (12dB SINAD) NFM: 2.5 μV (12dB SINAD)

470 MHz ~ 820 MHz 820 MHz ~ 2040 MH

3kHz (-6dB), 9kHz (-60dB) 9kHz (-6dB), 20kHz (-40dB)

12kHz (-6dB), 25kHz (-40dB)

150kHz (-3dB), 380kHz (-20dB)

WAM/NFM WFM

Selectivity:

Aerial connection

Priority channels:

800mW (8 OHMS) MAX @ 10% THD. Internal speaker, rear chassis 3.5mm

400mA typical usage, 50mA on standby. 10.8 - 16V d.c. negative ground 9.6V from optional internal BP8600 NiCad Power Consumption:

Dimensions: 155(W) x 57(H) x 195(D) mm excluding projections

50 OHM BNC

2kg approx (MW bar aerial included) Weight:

AM/SFM

Memory channels: Select scan channe 1,000 (20 banks)

PASS channels

50 per search bank + 50 for VFO search 37 increments per second maximum

Specifications subject to change without notice due



2-6-4 Misuji, Taito-ku, Tokyo 111-0055, Japan. Tel: +81 3 3865 1695 Fax: +81 3 3865 1697 post@aorja.com www.aorja.com

AOR (UK) Ltd

4E East Mill, Bridgefoot, Belper, Derbys DE56 2UA, England Tel: +44 1773 880788 Fax: +44 1773 880780 info@aoruk.com www.aoruk.com

AOR USA, INC.

20655 S. Western Avenue, Suite # 112 Torrance, CA. 90501, USA Tel: (310) 787 8615 Fax: (310) 787 8619 info@aorusa.com www.aorusa.com